5 After treatment

- Assessing radiation's effects on cancer and your body
- Radiation's effects are still at work in your body
- The outcome of treatment won't be known for months
- You may also need a brachytherapy boost



4-6 weeks after his last appointment, the doctor checks Phil's side effects and begins to see radiation's effects.

- •Side effects (bladder and bowel) begin to subside 2-3 weeks after treatment
- Contact the clinic if your side effects worsen or if you are uncomfortable



CONTINUING CARE

You should continue to follow up with your doctor(s) to check you PSA levels. They will also monitor any remaining side effects.

My Information

BEFORE RADIATION TREATMENT

PSA	IF AFTER SURGERY		
T(umor) stage	Y	Ν	Extracapsular extension
Gleason/grade group	Y	Ν	Surgical margins
	Y	Ν	Seminal vesicle involvement
	Y	Ν	Lymph node involvement
DOCTOR'S SKETCHPAD			
	2		

Coňsult

MY PLANNING SESSION

:	am pm			
Before my planning session, I need:				
🗆 an edema				
□ fiducial markers				
□ oral contrast				
□ to drinkwater				
by				
on, I will receive: eter 🗈 an IV	days weeks			
TREATMENT INFORMATION Throughout treatment, I will see my doctor every M T W Th F				
o: be	fore			
	 an edema fiducial marke oral contrast to drink by on, I will receive: eter an 'V h take M T W Th b: 			

🗆 other

I may receive: 🗆 a boost

7 28 29 30 31 32 33 34 35 36 37 38 39 40 41 42 43 44 45

1 2 3 4 5 9 7 8 9 10 11 12 13 14 15 16 17 18 19 20 21 22 23 24 25

MISSING APPOINTMENTS

 Contact us to reschedule
 Each missed day will be added to the end of your treatment schedule
 Long breaks between appointments could make your treatment less effective

HORMONE THERAPY

You may receive hormone therapy at the same time as radiation.

Hormone therapy may start before radiation and may continue after.

Start date

Duration _____ Months before radiation _____

Related scans I may receive: Done density scan

COMMON HORMONE THERAPY SHORT TERM SIDE EFFECTS • hot flashes

- loss of sexual desire
- weight gain

weight gain

This work was supported in part by the Radiation Oncology Institute. For more information: Dr. Dan Golden dgolden@radonc.uchicago.edu This work is licensed under a Creative Commons Attribution-NonCommercial-ShareAlike 4.0 International License. Make attributions to: IIT/Institute of Design and UChicago Medicine v.09.20



Customize, print logo on:

Avery6870/8257 EBRT DiscussionGuide Logo.doc

Customize, and print phone number section from file: **Avery5352 EBRT Discus**-

sionGuide phone no.doc

Your radiation

TREATMENT TRACKER

_ boost treatments)

_visits

DISCUSSION GU

PROSTATE

Phil has prostate cancer and has decided to receive radiation treatment. He's here for his first appointment.

Discussing radiation treatment

CARE TEAM:

Behind the scenes

WHAT IS EXTERNAL BEAM RADIATION TREATMENT?

treatment pathway

• Consult

Understanding your radiation treatment

• Planning session

Determining the best treatment position

Treatment planning

Professionals create your custom plan

Treatment

Visiting your clinic daily for radiation


• After treatment

Assessing radiation's effects on cancer and your body

The nurse and doctor tell him what he needs to know about radiation.

Phil's experience will give you an idea of what to expect should you choose to have radiation therapy.







Other members may include medical assista

may include medical assistant, social worker, dietitian

PHYSICIST DOSIMETRIST

What is the goal of radiation treatment?

How is this compared to other treatment possibilities?

How does hormone therapy work with radiation treatment?

What are the most likely short and long term side effects?

I've heard some things about radiation. Are they true?

Can I still work and see people?

A machine called a linear accelerator— 'linac'—delivers doses of high energy rays. These rays kill cancer cells in your prostate and around it.

HOW WILL RADIATION AFFECT ME?

Radiation will not hurt. You will not see, smell or feel the radiation beams. In fact, you will not be able to tell that you are receiving treatment.

Most people continue to work, engage with others and live their normal lives while undergoing radiation treatment. Please, however, allow yourself the space to heal and rest.

2-3 weeks into treatment, you may experience differences in your bowel and bladder habits. Other side effects are possible.

If you experience any side effects or notice any changes in your health, ask your doctor or nurse. They are available every day if needed.

2 Planning session Determining the best treatment position

- Duration: 60-90 minutes
- ·This is also called a "simulation scan"
- •No radiation treatment happens today
- · Radiation therapists position your body for the best treatment. They make a record so they can put you in the same position every time

Be sure to speak up if you cannot hold your position. The goal is to relax in this position. This is difficult if you are uncomfortable.

Everyone's position is different.

OTHER POSSIBILITIES

🗆 enema □ oral contrast

□ IV contrast

□ rectal contrast

□ penile clamp

actual size

marks & tape tattoos

You may receive these markings during this session or in treatment.

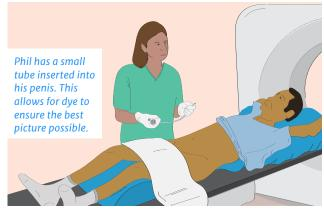
Phil, we're ready for you now. ADIATION

CT scans are taken to

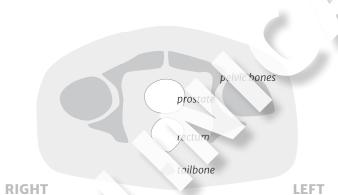
customize his treatment plan.

Radiation therapists position Phil with support devices to help him relax and remain still.

They also draw marks on his body to help align him to the radiation.



DOCTOR'S SKETCHPAD



3 Treatment planning

• Your plan targets the cancer and limits

· Your plan is tested before you are treated

Professionals create

your custom plan

radiation on healthy tissue

• Duration: 3-10 weekdays

4 Treatment Visiting your clinic daily for radiation

- Duration: 15-45 minutes
- The first treatment is usually the longest
- Before treatment, drink water and don't go to the bathroom until after treatment
- For many, not peeing is the hardest part of treatment
- Your nurse and doctor will see you weekly. You should mention any side effects like changing bladder and bowel habits

I'm going into the control room to start your treatment now.

BEFORE TREATMENT

A full bladder moves the bladder and small bowel away from the radiation field

Even though you can't see us,

we can see and hear you.

Try to drink at the same time before very treatment. Inconsistent water levels may delay your treatment that day.



Your experience may be different than Phil's.



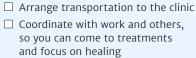
Whrrrrr....buzz...click...click...click....click.....click.....CLICK





IN THE MEANTIME

Plan



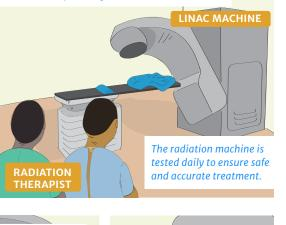
Prepare for treatment

- □ Find a water bottle to use before treatments
- Get answers to your questions about insurance and/or billing

Seek Support

- □ Consider reaching out to friends, family and others
- □ The nurse can refer you to other services

Phil notices that the treatment room has thick walls and no window to the control room. His mold from the planning session is on the table.



You did great. See you again tomorrow!





In between treatments, Phil goes about his day normally. He can safely be around friends and family. He is not radioactive.



Phil's bladder and bowel habits have changed. He mentions this to his doctor.

Tell your nurse and doctor if you notice any side effects or changes in your health.

There is a 2-3 week delay in feeling side effects.

TREATMENT

2-3 weeks SIDE EFFECTS

'BOOST'

You may receive extra targeted radiation treatments called a 'boost.' It will feel just like your other radiation treatments.

A brachytherapy boost is also possible.